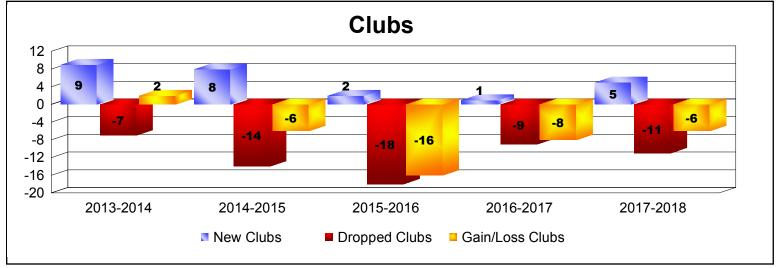
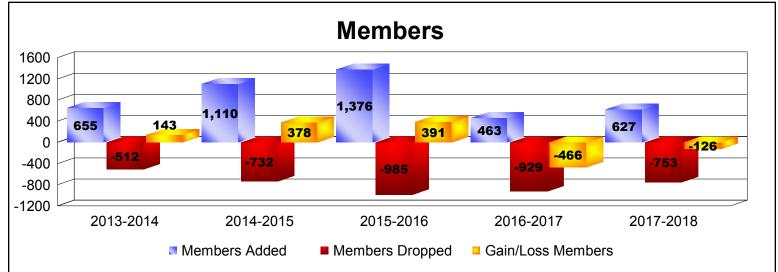
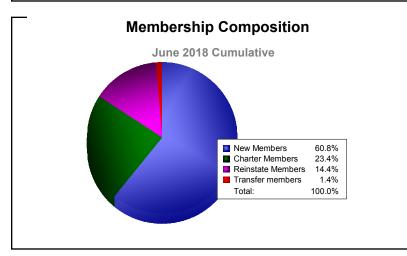
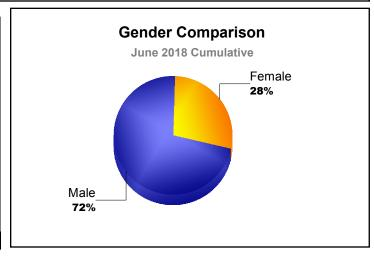
District 324A8 As of June 2018 Cumulative

Year	New Clubs	Dropped Clubs	Gain/ Loss Clubs	New Members	Charter Members	Reinstate Members	Transfer Members	Total Member Added	Total Members Dropped	Gain/ Loss Members
2013-2014	9	-7	2	312	268	61	14	655	-512	143
2014-2015	8	-14	-6	619	442	25	24	1110	-732	378
2015-2016	2	-18	-16	656	389	276	55	1376	-985	391
2016-2017	1	-9	-8	275	74	74	40	463	-929	-466
2017-2018	5	-11	-6	381	147	90	9	627	-753	-126
Average	5	-12	-7	449	264	105	28	846	-782	64









MBR0065 Page 1 of 1 8/27/2018 9:24:43AM